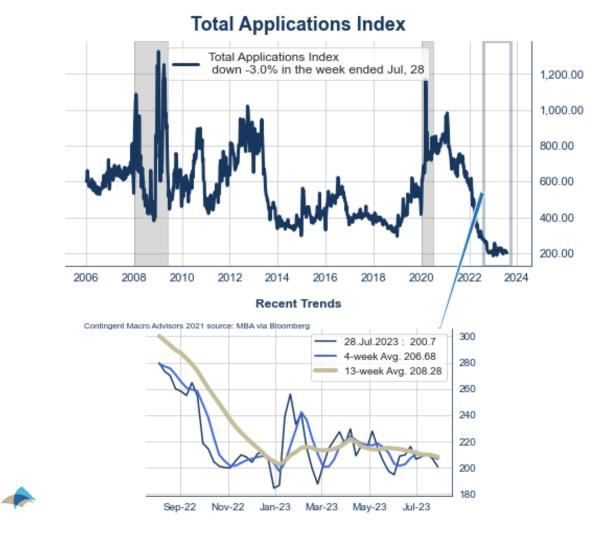


## 02.Aug.2023

## Mortgage Apps: Recovery in Jeopardy

**Bottom Line:** Mortgage activity fell again last week as mortgage rates pushed higher. Averaging 7 1/8% adjusted for points paid in July, mortgage rates were 3/8ths of a point above their one-year average. Moreover, the 7% rate has proven an impressive psychological barrier to purchase activity, which has slumped sharply when rates move over 7%. Mortgage spreads started to widen again last week, adding to the upward pressure on mortgage rates from Treasury yields. **Overall, application volumes suggest that mortgage rates might be starting to jeopardize the recovery in housing activity.** 



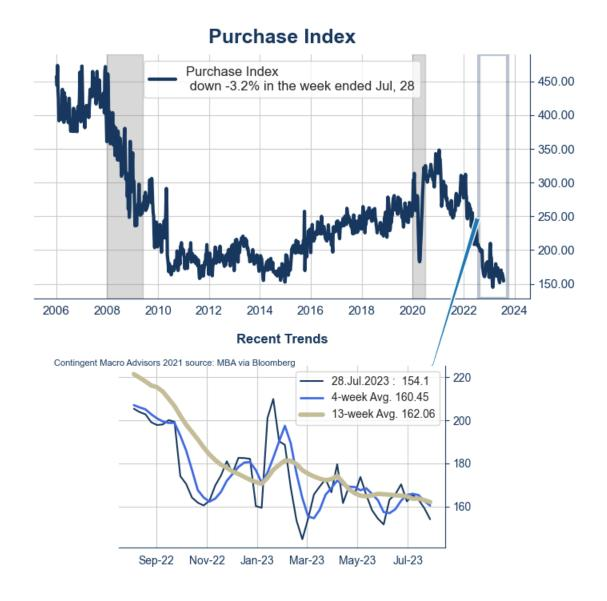
**The MBA Mortgage Application Index** FELL -3.0% to 201.0, BELOW the 13-week average of 208.0 and -28.1% BELOW the year-ago level. Non-seasonally adjusted the index FELL slightly, DOWN -2.9%.

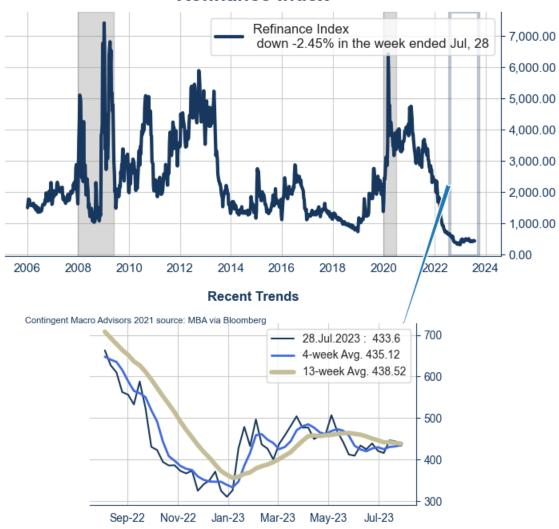
**The Purchase Index** FELL -3.2% to 154.0, BELOW the 13-week average of 162.0 and -26.1% BELOW the year-ago level.

**The Refinancing Index** FELL -2.5% to 434.0, BELOW the 13-week average of 439.0 and -32.3% BELOW the year-ago level.

**The effective (adjusted for points paid) 30-year mortgage rate** ROSE 7bps to 7.13%, ABOVE the 13-week average of 6.99% and 27bps ABOVE the year-ago level.

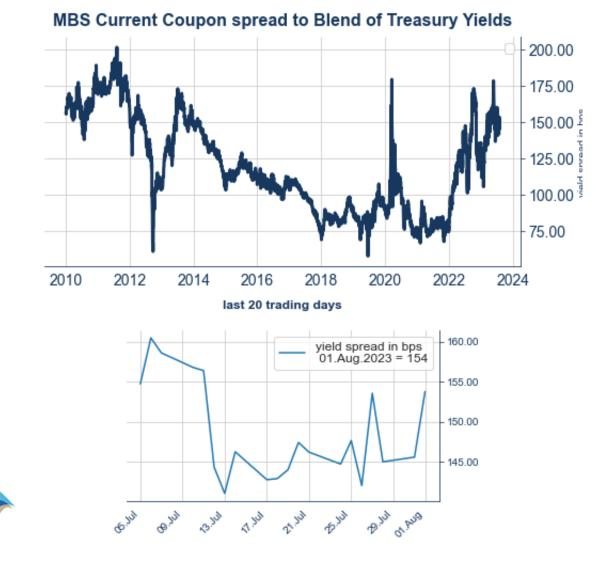
**Current coupon yields** in the secondary market were up 8.0 bps last week, closing at 5.68%, and were up 14.0 bps this week through Tuesday.

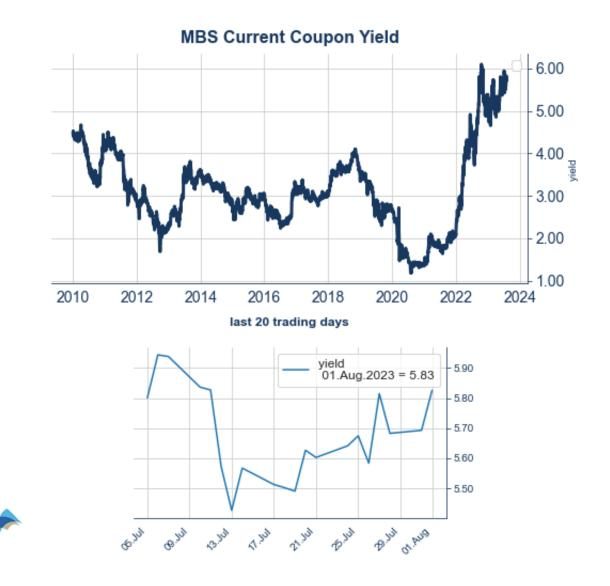


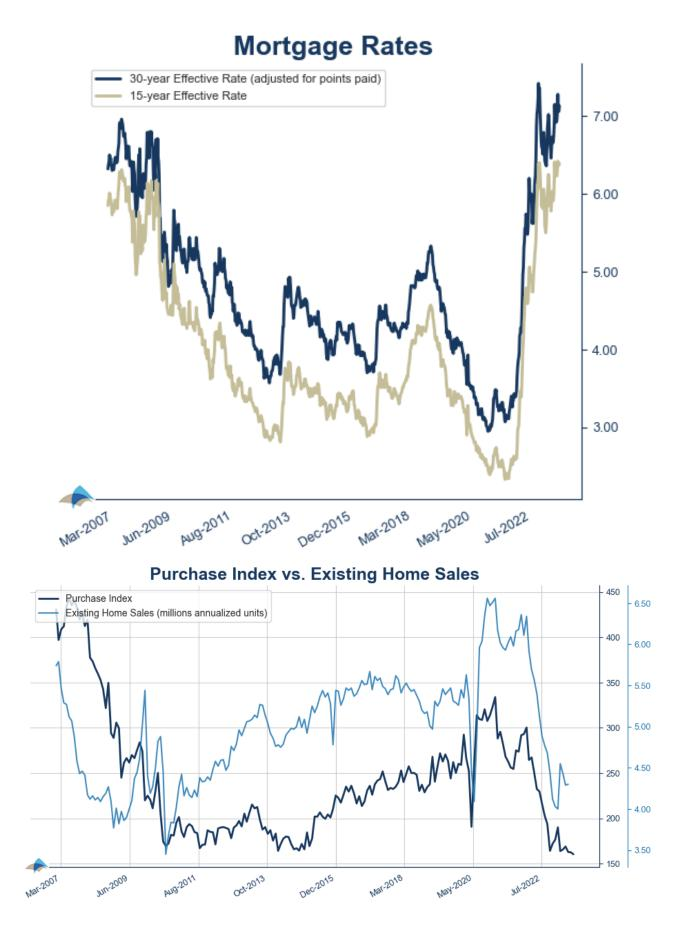


## **Refinance Index**











Weekly MBA Mortgage Application Survey	28.Jul	21.Jul	14.Jul	07.Jul	MTD Avg	Prior Mo. Avg.	13wk. Avg.	52wk. Avg.
Total Applications Index	200.70	206.90	210.70	208.40	206.68	207.18	208.28	219.48
Week % Chg	-3.00	-1.80	1.10	0.90				
Total Apps NSA % Chg.	-2.92	-1.51	26.58	-19.17				
Purchase Index	154.10	159.20	163.20	165.30	160.45	162.64	162.06	173.77
Purch. ldx - % Chg.	-3.20	-2.45	-1.27	1.79				
Refinance Index	433.60	444.50	446.40	416.00	435.12	425.88	438.52	445.31
Refi. Idx - % Chg.	-2.45	-0.43	7.31	-1.26				
Ref % Tot	28.90	28.70	28.40	26.80	28.20	27.22	27.57	28.82
MBA 30-yr Fixed Mortgage Effective Rate	7.13	7.06	7.07	7.28	7.13	6.97	6.99	6.73
MBA 30-yr Fixed Points	0.68	0.65	0.66	0.74	0.68	0.65	0.67	0.71
MBA 15-yr Fixed Mortgage Contract Rate	6.39	6.37	6.36	6.42	6.39	6.26	6.25	5.92
MBA 15-yr Fixed Mortgage Effective Rate	6.39	6.37	6.36	6.42	6.39	6.26	6.25	5.92
MBA 15-yr Fixed Points	0.78	0.75	0.72	1.22	0.87	0.80	0.79	0.79
MBA 5-yr ARM Effective Rate	6.18	6.01	6.27	6.24	6.17	6.04	5.93	5.55
% of ARMs	6.50	5.90	6.30	6.60	6.32	6.38	6.46	7.94
% of \$ARMs	14.30	13.30	13.60	13.10	13.57	12.62	13.42	15.84

source: Mortgage Banker Association via Bloomberg Professional