

10.Nov.2021

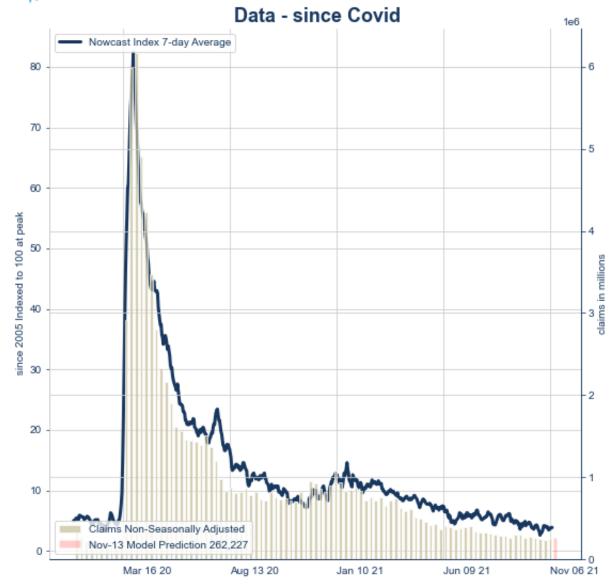
Jobless Claims: Further Declines, Despite Anomalies

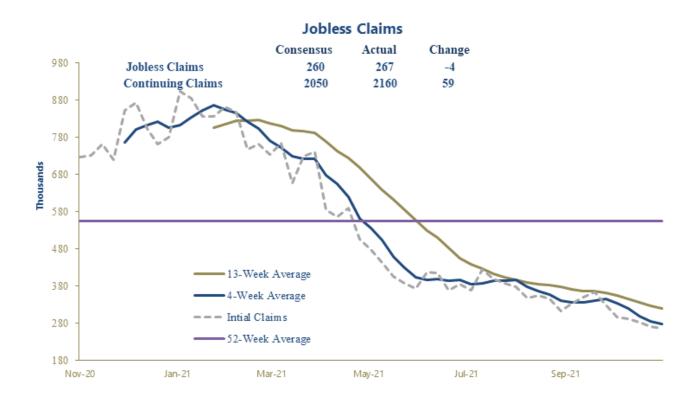
Bottom Line: The Department of Labor released jobless claims a day earlier than usual due to the Veteran's Day holiday tomorrow. Many states likely submitted estimated advanced claims to meet the early deadline. Claims fell modestly even with several anomalies, including a doubling of claims in Kentucky and a 50% increase in Ohio. Expect that volatility to ease over the next two weeks. Then seasonal volatility will start again with the Thanksgiving holiday week. Overall, on a trend basis, claims are headed in the right direction, showing the labor market recovery continues, albeit slowly.

Our Nowcast model suggests claims have continued to drop slightly this week.



Claims vs. Nowcast Index



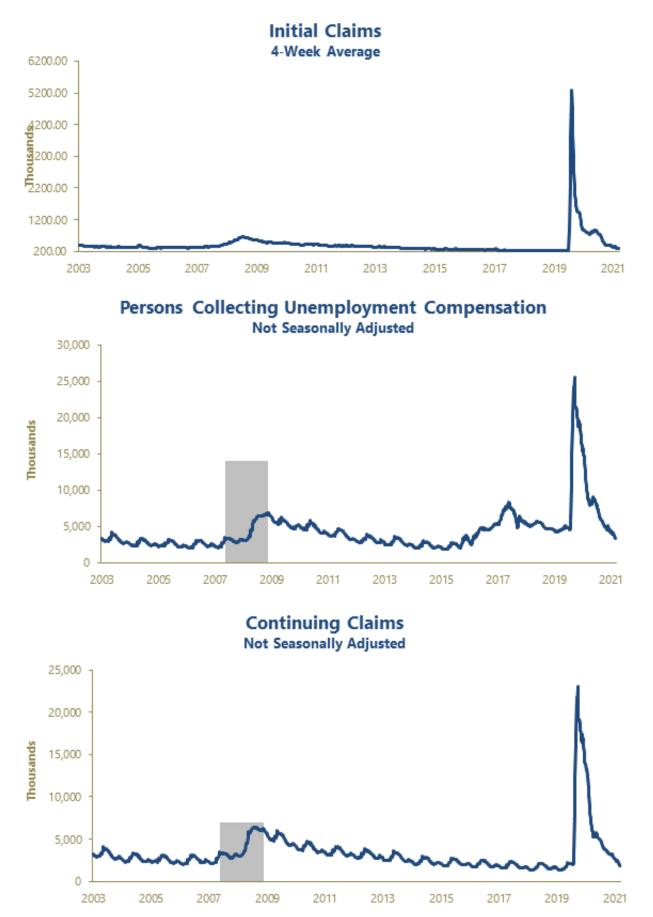


Jobless Claims FELL by 4k during the week ended November 6th to 267k, compared with market expectations for an increase to 260k. The 4-week average FELL by 7.3k to 278k and the 13 week average FELL by 8.5k to 319k.

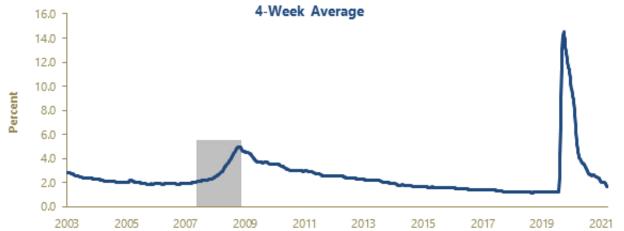
Continuing Claims ROSE by 59k during the week ended October 30th to 2,160k, The 4-week average FELL by 111k to 2,245k.

On a non-seasonally adjusted basis, Continuing Claims ROSE by 19k to 1,904k during the week ended October 23th.

The Insured Jobless Rate STAYED at 1.6% during the week ended October 30th. The insured jobless rate only reflects the number of people collecting regular state unemployment insurance.



Insured Jobless Rate



	6-Nov	30-Oct	23-Oct	16-Oct	9-Oct	2-Oct	25-Sep	18-Sep	11-Sep
Initial Claims (000's)	267	271	283	291	296	329	364	351	335
Weekly Change	-4	-12	-8	-5	-33	-35	13	16	23
4-Week Average	278	285	300	320	335	345	341	336	337
Weekly Change	-7	-15	-20	-15	-10	4	5	-1	-4
Continuing Claims (000's)		2,160	2,101	2,239	2,480	2,603	2,727	2,811	2,820
Weekly Change		59	-138	-241	-123	-124	-84	-9	105
4-Week Average		2,245	2,356	2,512	2,655	2,740	2,768	2,800	2,798
Weekly Change		-111	-157	-143	-85	-28	-31	2	-22
Insured Jobless Rate (%)		1.6	1.6	1.7	1.8	1.9	2.0	2.1	2.1

Source: Employment and Training Administration, Department of Labor via Bloomberg. Our calculations. Copyright © Contingent Macro Advisors, LLC. All rights reserved. Reproduction and/or redistribution are expressly prohibited. "Economic Advisory Service" is a registered

T.J. Connelly, Head of Research

November 10, 2021

Steven A. Wood, Senior Economic Adviser