

View in Browser

15.Jul.2021

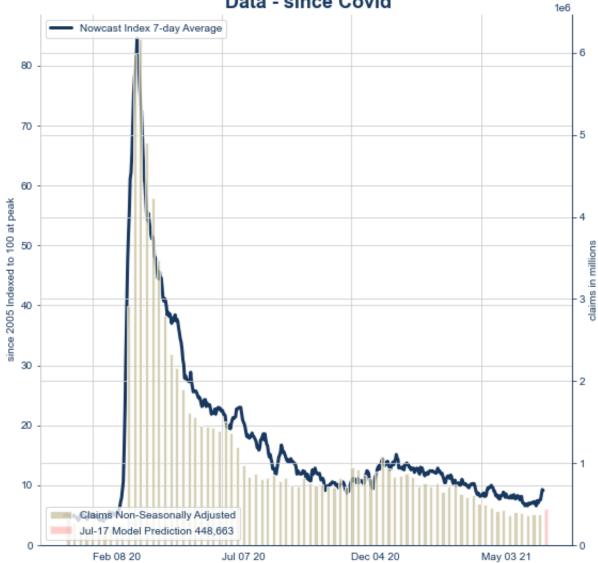
Jobless Claims: Slight Uptick, Potential For More

Bottom Line: Claims were revised sharply higher for the prior week, and last week's reading came in above what was originally reported, mostly due to difficult seasonal adjustments around the Independence Day holiday, which officially fell on Monday, July 5th. Overall, the trend remains steadily lower for claims, a positive sign for the labor market.

That said, our Nowcasting model suggests there has been an uptick in claims in the last two weeks, which may not be coming through in the weekly state claim reports yet. We wouldn't be surprised to see claims back over 400k, as our model suggests, for a week or two as some pent-up claims get processed.



Claims vs. Nowcast Index Data - since Covid



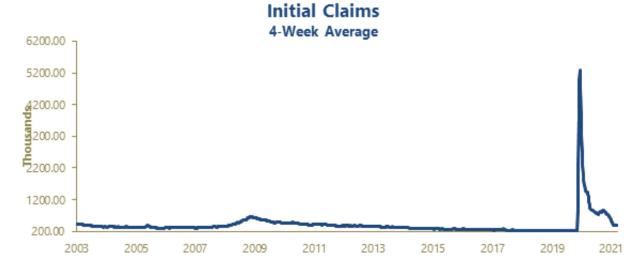


Jobless Claims FELL by 26k during the week ended July 10th to 360k, compared with market expectations for an increase to 350k. The 4-week average FELL by 14.5k to 383k and the 13 week average FELL by 17.4k to 438k.

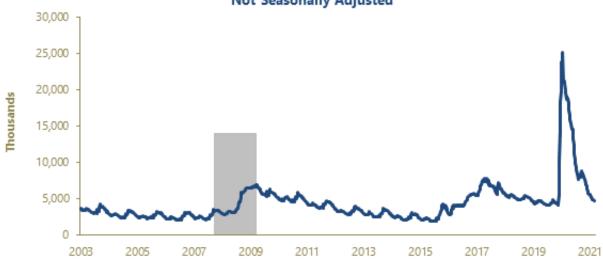
Continuing Claims FELL by 126k during the week ended July 3rd to 3,241k, The 4-week average FELL by 72k to 3,376k.

On a non-seasonally adjusted basis, Continuing Claims FELL by 145k to 3,120k during the week ended June 26th.

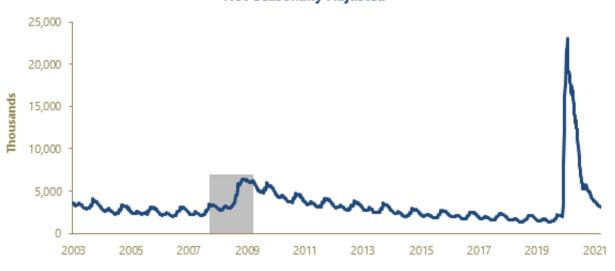
The Insured Jobless Rate STAYED at 2.4% during the week ended July 3rd. The insured jobless rate only reflects the number of people collecting regular state unemployment insurance.

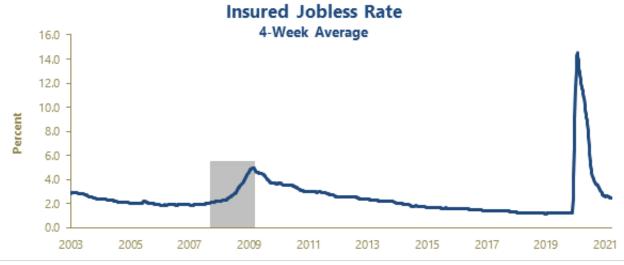


Persons Collecting Unemployment Compensation Not Seasonally Adjusted



Continuing Claims Not Seasonally Adjusted





	10-Jul	3-Jul	26-Jun	19-Jun	12-Jun	5-Jun	29-May	22-May	15-May
Initial Claims (000's)	360	386	368	416	418	3 74	388	405	444
Weekly Change	-26	18	-48	-2	44	-14	-17	-39	-34
4-Week Average	383	397	394	399	396	403	429	459	505
Weekly Change	-15	3	-5	3	-7	-26	-30	-46	-31
Continuing Claims (000's) Weekly Change		3,241 -126	3,367 -117	3,484 72	3 ,412 -116	3,528 11	3,517 -252	3,769 158	3,611 -127
4-Week Average		3,376	3,448	3,485	3,557	3,606	3,659	3,690	3,667
Weekly Change		-72	-38	-71	-50	-53	-31	22	-11
Insured Jobless Rate (%)		2.4	2.4	2.5	2.5	2.5	2.5	2.7	2.6

Source: Employment and Training Administration, Department of Labor via Bloomberg. Our calculations.

Copyright © Contingent Macro Advisors, LLC. All rights reserved. Reproduction and/or redistribution are expressly prohibited. "Economic Advisory Service" is a registered

T.J. Connelly, Head of Research

July 15, 2021

Steven A. Wood, Senior Economic Adviser

Recent Reports

- 07/15/2021 Manufacturing: Empire Higher, Philly Lower, Overall Still Robust
- 07/14/2021 Top Charts: EM bouncing off 200-day MA
- 07/14/2021 Producer Prices: More Core Pressure
- 07/14/2021 Mortgage Apps: Rebound, Mostly Due To Adjustments
- 07/13/2021 Treasury Budget: Heading Towards Nearly \$4T Deficit
- 07/13/2021 CPI: Lingering Pandemic Impact Gets Us Closer to OER Boost
- 07/12/2021 Macro Weekly: Various Risk
- 07/09/2021 US Economics: Close Call On Tapering Amid Cross Currents
- 07/08/2021 <u>Jobless Claims: Little Changed; Nowcast Warning</u>
- 07/07/2021 Top Charts: Real Estate Correcting, Not A Top
- 07/07/2021 JOLTs: Continued Records, Resolution Likely in Autumn
- 07/07/2021 Mortgage Apps: Continued Slide Into Quarter-End
- 07/06/2021 <u>ISM Non-Manufacturing Survey</u>: <u>Deceleration in Services Sectors</u>

Amid Labor Shortages

- 07/02/2021 US Economics: Jobs Recap, Factory Orders & Trade
- 07/02/2021 Employment: Solid Gains, But Participation Remains Low
- 07/01/2021 <u>Top Charts: Transports, Housing Diverge with S&P-trouble sign?</u>
- 07/01/2021 Construction Spending: Slower As Resi Cools
- 07/01/2021 ISM Manufacturing: Prices Paid Accelerate Further
- 07/01/2021 Jobless Claims: Declines Resume
- 06/30/2021 Monthly: The Pivot
- 06/30/2021 Chicago PMI: Slips From Record Highs
- 06/30/2021 Mortgage Apps: Slumping Into Quarter-End
- 06/30/2021 ADP Employment: Solid Gains Continued
- 06/29/2021 Consumer Confidence: Pandemic Highs
- 06/29/2021 Case-Shiller Home Prices: Continued Robust Gains
- 06/28/2021 <u>Dallas Fed Manufacturing: Headline Miss, Details Solid</u>
- 06/26/2021 Macro Weekly: Long Duration Complacency
- 06/25/2021 US Economics: It's All About Schools
- 06/25/2021 Consumer Confidence: Edged Lower Late in June
- 06/25/2021 Personal Income: Stimulus Faded And Spending Slowed
- 06/24/2021 Top Charts: US 10yr Yield Trend Battle: 1.50/57% to 1.22/20%
- 06/24/2021 GDP: Key Components Even Stronger in 1st Quarter
- 06/24/2021 Jobless Claims: Holding Over 400k
- 06/24/2021 Durable Goods: Rebound Led By Autos, Details Suggest Topping
- 06/23/2021 New Home Sales: Sharply Lower As Lower-End Buyer Priced
 Out
- 06/22/2021 Existing Home Sales: Cooler But Still Tigtht
- 06/19/2021 Macro Weekly: Looking Through the Time Frame
- 06/18/2021 <u>US Economics: Hawkish Fed Even With Scope for 2nd Half Misses</u>
- 06/17/2021 Top Charts: EM still holding trend supports
- 06/17/2021 Jobless Claims: Surprise Jump, Trend Still Lower
- 06/17/2021 Philly Fed: Manufacturing Strong, Prices Record Highs
- 06/16/2021 FOMC: Dots Higher, Surprisingly Hawkish
- 06/16/2021 Mortgage Apps: Inflection Point Ahead of Fed
- 06/16/2021 Housing Starts: Smaller Rebound Than Expected
- 06/15/2021 Industrial Production: Moderate Gains, Negative Revisions
- 06/15/2021 NY Empire Manufacturing: Slight Deceleration, Price Pressures
 Ease Slightly
- 06/15/2021 Producer Prices: Further Upside Pressure
- 06/15/2021 Retail Sales: Another Miss, Hints of Substitution
- 06/13/2021 Macro Weekly: Simple As That, I'm Satisfied
- 06/11/2021 <u>US Economics: Housing Conundrum for Inflation</u>

- 06/11/2021 Consumer Confidence: Expectations Improve with Caveats
- 06/10/2021 Treasury Budget: FY Deficit Estimate Now Nearly \$ 3.7T
- 06/10/2021 Jobless Claims: Sixth Straight Week Of Improvement
- 06/10/2021 <u>CPI: Used Cars Drive Gains Again</u>
- 06/09/2021 Top Charts: US Yields In Focus
- 06/09/2021 Mortgage Apps: Further Declines But Rates Dropping
- 06/08/2021 <u>JOLTs: Another Record In Openings, Hiring Modest</u>
- 06/08/2021 International Trade: Lower Deficit, Trend Still Wider
- 06/07/2021 Consumer Credit: Credit Card Spending Contracts Again Amid Stimulus
- 06/06/2021 Macro Weekly: Taper Starts June 7th
- 06/04/2021 US Economics: Jobs Better Than Headline
- 06/04/2021 <u>Employment: Labor Gains Modest But Wages Push Higher</u>
- 06/03/2021 <u>ISM Non-Manufacturing Survey: Continued Gains Even Amid Shortages</u>
- 06/03/2021 Jobless Claims: Below 400k
- 06/03/2021 ADP Employment: Strong Gains in May
- 06/02/2021 <u>Beige Book: Is Two Meetings of "Moderate" Enough To Talk</u> <u>Taper?</u>
- 06/02/2021 Mortgage Apps: Continued Slow Deterioration in Volumes
- 06/01/2021 <u>Construction Spending: Strong Housing, Nonresi Continued to</u> Contract
- 06/01/2021 ISM Manufacturing: New Orders Lead Further Gains
- 05/28/2021 Monthly: A More Challenging Second Half
- 05/28/2021 US Economics: The Fed's Late 2021 Conundrum
- 05/28/2021 Consumer Confidence: Higher Rate Expectations Hamper
 Outlook
- 05/28/2021 Personal Income: Fell Less Than Expected Following Stimulus
- 05/27/2021 Jobless Claims: Still Moving in the Right Direction
- 05/27/2021 Durable Goods: Headline Miss, Solid Details
- 05/27/2021 GDP: Consumer Ended Quarter Even Stronger
- 05/26/2021 Top Charts: Assessing the Bull Trend in EM
- 05/26/2021 Mortgage Apps: Purchases Edge Higher As Refis Fall
- 05/25/2021 Consumer Confidence: Modest Cooling in Outlooks
- 05/25/2021 New Home Sales: Tight Supply And Higher Rates Finally Matter
- 05/25/2021 Case-Shiller Home Prices: Strong 1st Quarter
- 05/23/2021 Macro Weekly: Deference
- 05/21/2021 <u>US Economics: Inflation Supports Taper in Late '21/Early '22</u>
- 05/21/2021 Existing Home Sales: Sales Fall Below 6 Million Units
- 05/20/2021 Top Charts: US Dollar Index under 89.60/20 is bearish
- 05/20/2021 Jobless Claims: Steady Declines

- 05/20/2021 Philly Fed: Manufacturing Growth Cools From 50-Year Highs
- 05/19/2021 Mortgage Apps: Purchase Apps Edge Lower Still
- 05/18/2021 Housing Starts: Slower April After Record March
- 05/17/2021 NY Empire Manufacturing: Continued Growth, Prices Increase
- 05/16/2021 Macro Weekly: Who's Driving?
- 05/14/2021 <u>US Economics: Will Inflation Destroy Demand?</u>
- 05/14/2021 <u>Consumer Confidence: Inflation Expectations Jump, Sentiment</u>
 Falls
- 05/14/2021 Industrial Production: Chipped Cars
- 05/14/2021 Retail Sales: Headline Miss, March Revised Even Higher
- 05/13/2021 Jobless Claims: Continued Declines
- 05/13/2021 Producer Prices: Continued Upside Pressure
- 05/12/2021 Treasury Budget: Nearly \$2T Deficit in 7 Months
- 05/12/2021 Top Charts: US 10yr Yield Pushes Towards 1.70% Breakout Point
- 05/12/2021 Mortgage Apps: Slight Uptick After Slower April
- 05/12/2021 CPI: Used Car Prices Drive Surprise Gain
- 05/11/2021 JOLTs: Record Openings Amid Modest Increase in Hiring
- 05/08/2021 Macro Weekly: Soon Enough
- 05/07/2021 US Economics: A Cooler Summer?
- 05/07/2021 Employment: Anemic Gains, Negative Revisions
- 05/06/2021 Top Charts: US Dollar at Key Chart Juncture
- 05/06/2021 Jobless Claims: Improving Trend Gathers Steam
- 05/05/2021 Mortgage Apps: Slower April A New Trend?
- 05/05/2021 <u>ADP Employment: Continued Strong Gains</u>
- 05/04/2021 Factory Orders: Continued Strength But Losing Momentum
- 05/04/2021 International Trade: Continued Widening
- 05/03/2021 Construction Spending: Less of Rebound Than Expected
- 05/03/2021 ISM Manufacturing: Surprise Deceleration



Copyright © Contingent Macro Advisors, All rights reserved.

The information contained in this message, including any attachments, is confidential and should only be read by those persons to whom it is addressed. If you have received this email in error, please delete it and remove it from your device. Additionally, this email and its attachment is not a solicitation or an offer to buy a security or investment instrument or to participate in a trading strategy. Any form of reproduction, dissemination, copying, disclosure, modification, distribution and/or publication of this email or its attachments is strictly prohibited. Outgoing and incoming electronic communications of Contingent Macro Advisors LLC and its affiliates, including telephone communications, may be electronically archived and subject to review and/or disclosure to someone other than the recipient.

Our mailing address is:

3641 Mount Diablo Boulevard, Ste. 673, Lafayette, CA 94549 USA

<u>update subscription preferences</u> Please don't click this required link: <u>unsubscribe</u> Rather, we'd appreciate if you just replied to this email to be removed so that it doesn't impact your colleagues at your firm.

This email was sent to ghough@bancinvestment.com
why did I get this?
unsubscribe from this list
update subscription preferences
Contingent Macro Advisors LLC
3641
Mt Diablo Blvd
<a href="mailto:Steeler:Steele