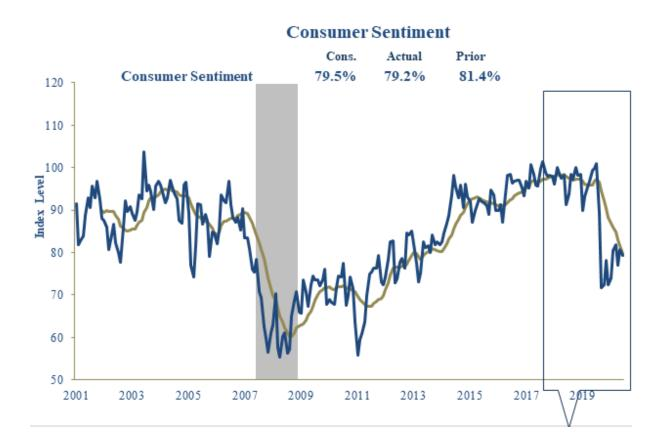
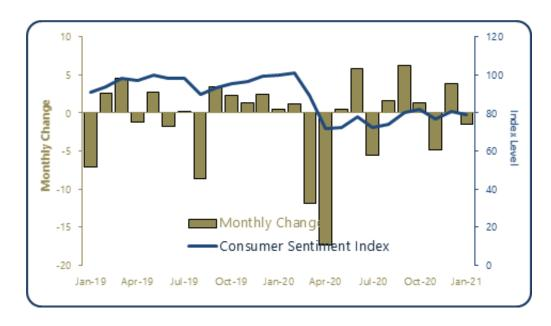


15.Jan.2021

Consumer Sentiment: Declines To Start 2021

Bottom Line: Consumer confidence fell slightly more than expected in the first few weeks of the new year as assessments of current conditions fell. Consumers' expectations for the future also slipped slightly. That said, the survey's economist noted the overall decline was modest given the acceleration in covid deaths, the events at the US Capitol, and the second impeachment of President Trump. The partisan divide in survey responses remained evident with respondents who identify as Democrat having more optimistic outlooks, while those who self-identify as Republican had lower expectations for future economic conditions. Looking past politics, consumer sentiment is at a potential inflection point and will depend heavily on the pace and success of the vaccine rollout.



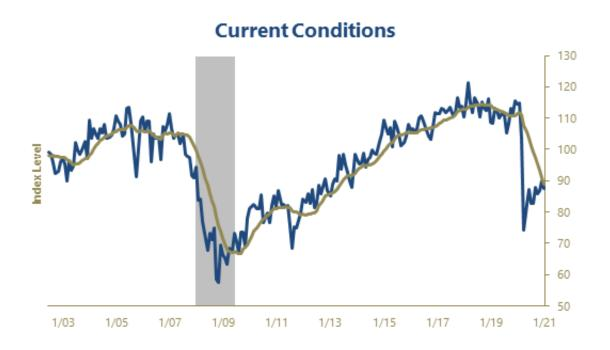


Consumer Sentiment FELL by 1.5 points in early January to 79.2%, compared with market expectations for a decrease to 79.5%.

With this month's slight decline, sentiment is now 20.6% BELOW its year-ago level.

Current Conditions FELL by 2.3 points to 87.7%. This is 23.3% BELOW their year-ago level.

Consumer Expectations FELL by 0.8 points to 73.8%. With this month's slight decline, expectations are 18.5% BELOW its year-ago level.



Expectations







	Index Levels										
	Monthly				Averages for						
	Jan				Three	Six	Twelve			Re-	Ex-
	Prelim.	Dec-20	Nov-20	Oct-20	Month	Month	Month	2019	2018	cession	pansion
Consumer Sentiment	79.2	80.7	76.9	81.8	78.9	78.9	79.8	99.3	98.3	68.3	86.9
Current Conditions	87.7	90.0	87.0	85.9	88.2	86.9	88.9	115.5	116.1	80.8	98.9
Consumer Expectations	73.8	74.6	70.5	79.2	73.0	73.7	74.0	88.9	87.0	60.5	79.1
1-year Inflation Expectation	3.0	2.5	2.8	2.6	2.8	2.8	2.7	2.6	2.8		
5-year Inflation Expectation	2.7	2.5	2.5	2.4	2.6	2.6	2.5	2.4	2.5		
Current Conditions					Consumer Expectations						
10 7			Γ	140	10 7						Γ 100
5 1		1 _	.	120		$\overline{}$					
0 -5 -5 - -0 -10 - 				100	5 -					A	- 80
ē ;] N	_			80 =	Monthly Change		\sim	\sim		U	60 =
¥,,,				2	₽ P						60 Index
E-13			Ī	60 ×	5 -5 -						- 40
			-	40	Σ						
-25 -				20	-10 -		-			_	- 20
-30 -							l				
-35 J				0	-15						Lo
Jan-20 Apr-20 Jul	-20	Oct-20	Jan-21		Jar	n-20	Apr-20	Jul-20	Oct-2	.0 Jan-	21
Monthly Chang		Index Level					■ Monthly C			ex Level	

Source: University of Michigan via Bloomberg. Our calculations.

Copyright © 2018 Contingent Macro Advisors, LLC. All rights reserved. Reproduction and/or redistribution are expressly prohibited. "Economic Advisory Service" is a registered

T.J. Connelly, Head of Research

January 15, 2021

Steven A. Wood, Senior Economic Adviser